

MT20/1500+ SS IP44













Features & Benefits

MT20/1500+ SS IP44



MT20/1500+ SS IP44

Stainless

MT1500+ SS IP44 allows a single operator to easily push, pull and steer loads up to 15,000 kg.

Battery



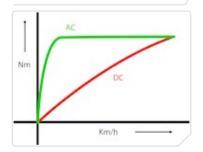
- Interchangeable
- · Maintenance-free
- · Battery monitoring system

Strong



- · Dual secured mast
- FEA tested steel chassis
- · Zinc coated steel couplings

Powerful



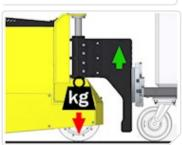
- · AC drive motor
- Up to 15,000 kg load capacity
- · Planetary gear box

Safety



- · Self-adjusting castor guard
- Automatic braking system
- Steers through 180°

Traction



- · Hydraulic weight transfer
- · Industrial polyurethane drive wheel
- · Push, pull and steer

Technical data

Stainless MT20/1500+ SS IP44

| identification | J |
|---|-------------------|
| Recommended load weight- Castors | 15000 kg |
| Recommended load weight- Rails | 60000 kg |
| Machine weight including battery | 480 kg |
| Drive type | Electric AC |
| Drive motor power | 2.0 kW |
| Drive wheel type | Polyurethane |
| Parking brake | Eletromagnetic |
| Variable machine speed | 0.1 km/h - 5 km/h |
| IP rating for the machine | IP44 |
| Operating environment | Inside, Outside |
| Stainless steel | Yes |
| Battery options | , |
| Battery pack - sealed - 179Ah 24V - interchangeable | |
| Charging option | / |
| Charger - external - 30A 24V - 110V-240V | |

| Option - flashing safety light and motion bleeper | |
|---|--|
| Option - two speed selector switch | |
| Option - drive wheel - 316 stainless steel | |
| Option - drive wheel - 316 stainless steel - extra grip | |
| Option - drive wheel - extra grip | |
| | |
| Male coupling | |
| Coupling - male - height adjustable combi | |
| Coupling - male - height adjustable box | |
| | |
| Female coupling | |
| Coupling - female - combi | |
| Coupling - female - box | |
| | |
| Packaging, Transport, Training | |
| Packaging - shipping crate | |
| | |
| Training - per person | |

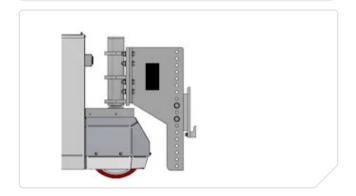
Identification

Coupling options

Stainless MT20/1500+ SS IP44

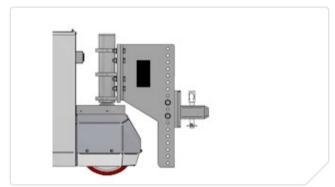
Z73-00600

Coupling - male - height adjustable combi



Z73-00601

Coupling - male - height adjustable box



Z73-00700

Coupling - female - combi



Z73-00701

Coupling - female - box



Machine options

Stainless

Z71-00500

Option - flashing safety light and motion bleeper



Z73-00504

Option - drive wheel - 316 stainless steel - extra grip

Z71-00502

Option - two speed selector switch



Z73-00505

Option - drive wheel - extra grip



Z71-00503

Option - drive wheel - 316 stainless steel



Find out more

Contact us today to find out which electric tug from MasterMover can help to improve efficiency and safety in your workplace.

For sales and support please contact:

Mastermover Ltd

Airfield Industrial Estate, Moor Farm Road Ashbourne, DE6 1HD, England

T 01335 301 030

E sales@mastermover.com

W www.mastermover.com